

School Place Planning

SCAP & Falling Primary Rolls



www.brighterfuturesforchildren.org



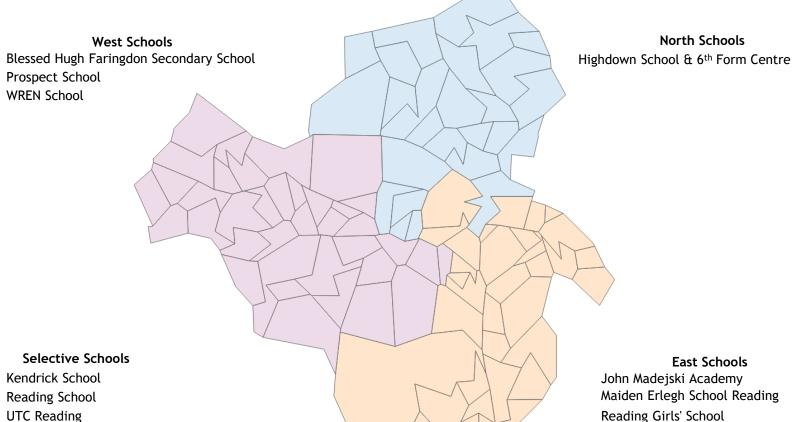


- Entry to Secondary population going up
- Entry to Primary population going down
- SEND pupils in special schools is going up



Secondary Planning Areas



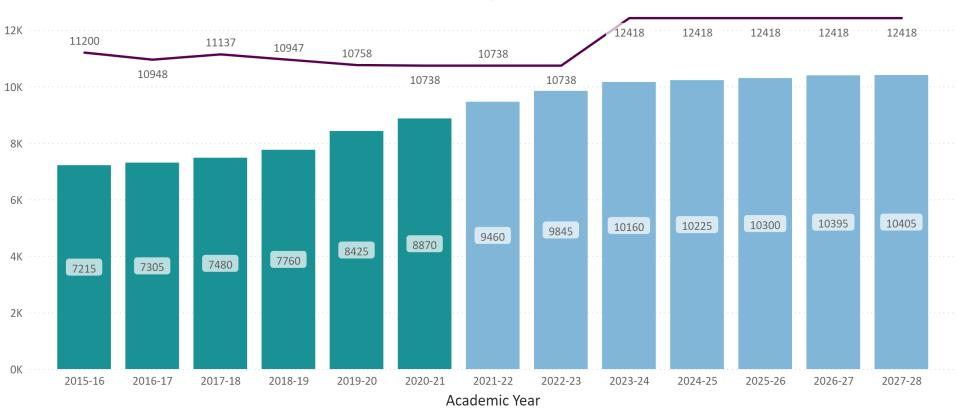


Brighter Futures for Children

Pupils in Reading State-Funded Schools

All Secondary Schools with Final SCAP

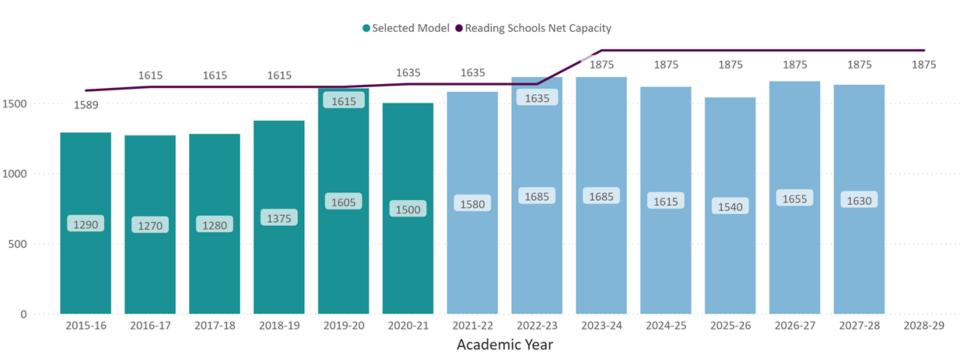
● Selected Model ● Reading Schools Net Capacity





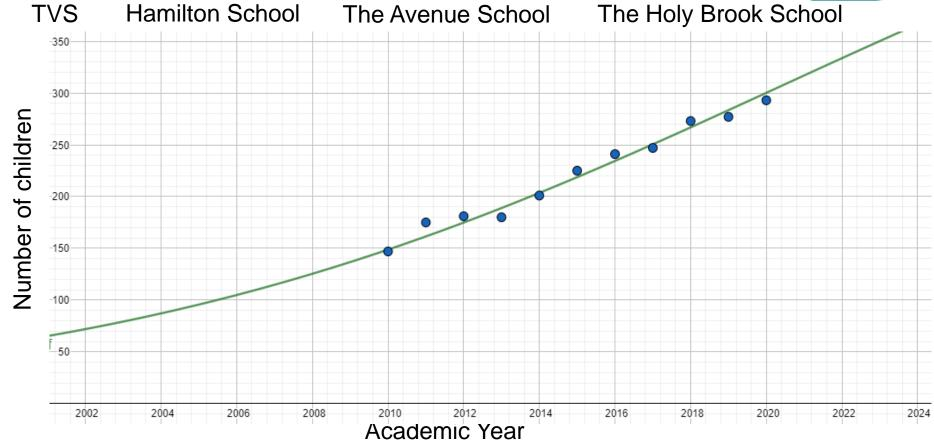
Numbers entering Secondary Increasing





Children in Special Schools





Actual Historical Numbers

Fitted Trend Curve



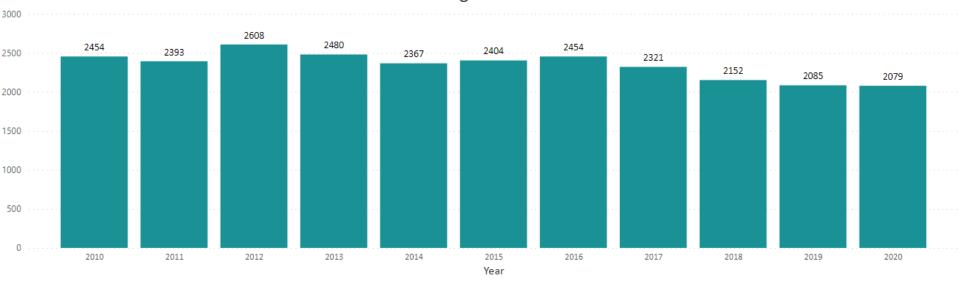
Falling Primary School Rolls







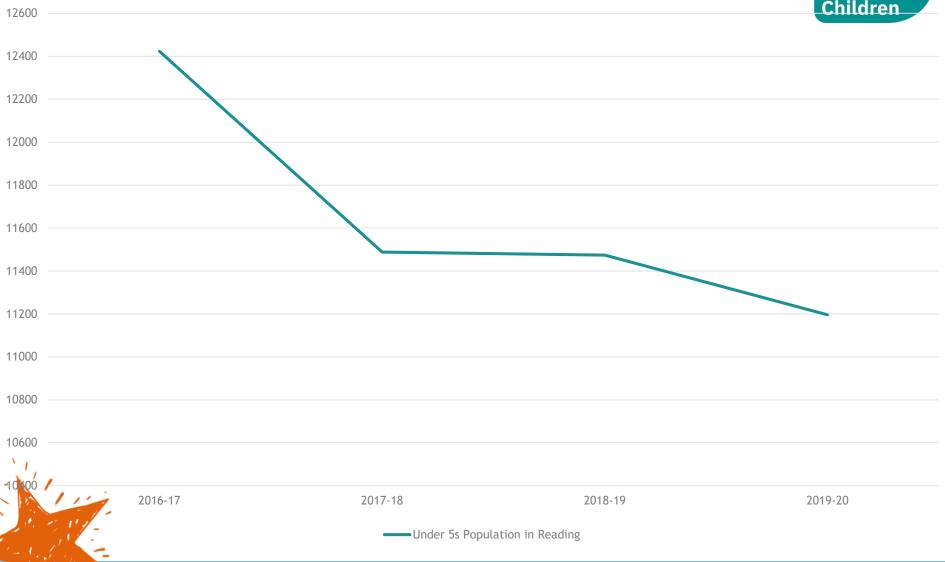
Reading Live Births







Under 5s Population in Reading



Primary Planning Areas

Central West

North

South

∕East



West Schools

Churchend Primary Academy
English Martyrs' Catholic Primary School
Manor Primary School
Meadow Park Academy
Moorlands Primary School
Park Lane Primary School
Ranikhet Academy

St Michael's Primary School

North Schools

Caversham Park Primary School
Caversham Primary School
Emmer Green Primary School
Micklands Primary School
St Anne's RC Catholic Primary School
St Martin's Catholic Primary School
Thameside Primary School
The Heights Primary School
The Hill Primary School

Central West Schools

All Saints Church of England Aided Infant School

All Saints Junior

Battle Primary Academy

Civitas Academy

Coley Primary School

E P Collier Primary School

Oxford Road Primary School

Southcote Primary School

St Mary and All Saints CofE (VA) Primary School

Wilson Primary School

East Schools

Alfred Sutton Primary School Katesgrove Primary School New Town Academy Redlands Primary School St John's CofE (Aided) Primary School

South Schools

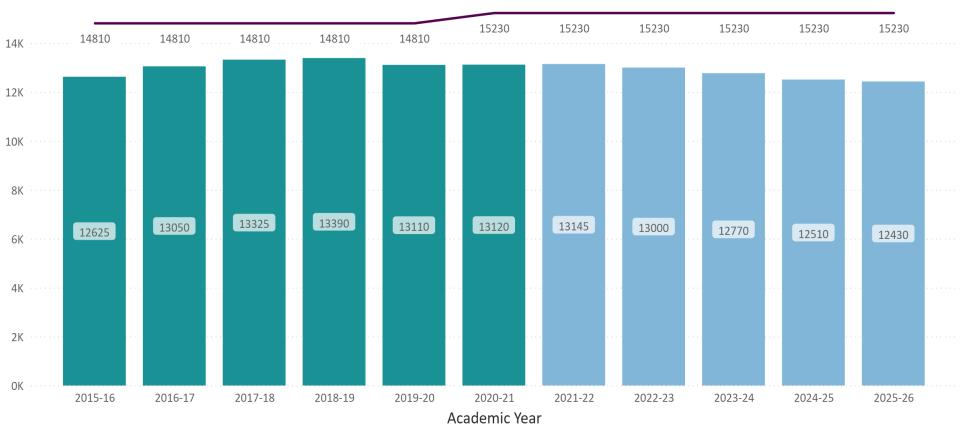
Christ The King Catholic Primary School
Geoffrey Field Infant School
Geoffrey Field Junior
New Christ Church CofE (VA) Primary School
The Palmer Primary Academy
The Ridgeway Primary School
Whitley Park Primary & Nursery School

Brighter Futures for Children

Pupils in Reading State-Funded Schools

All Primary Schools with Final SCAP

● Selected Model ● Reading Schools Net Capacity

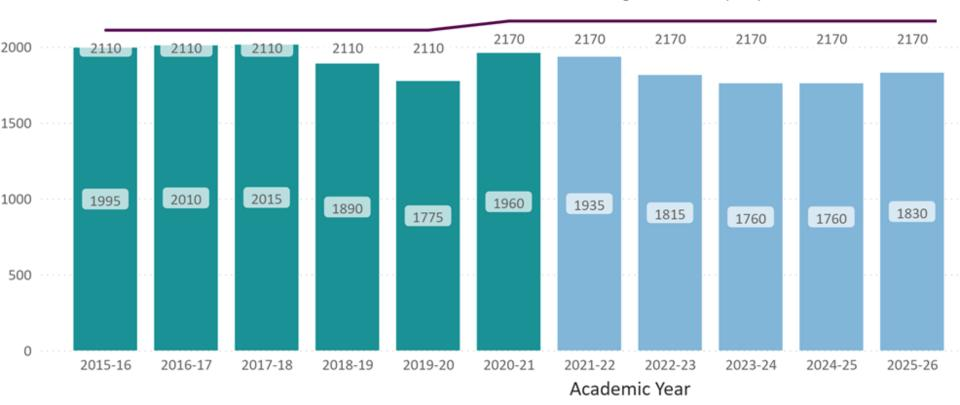




Numbers entering Primary falling







SCAP data by primary planning area



SCAP data shows a general decline in primary rolls over the next five years. This can be disaggregated across planning areas as follows:

- Primary West Average surplus of 91 places per year (19.6%)
- Primary South Average surplus 88 places per year (18.9%)
- Primary Central West Average surplus 72 places per year (15.3%)
- Primary North Average surplus 67 places per year (15.2%)
- Primary East Average surplus 34 places per year (10.3%)
- buffer is normally 5%

Impact of low birth rate



- Although lower birth rates were predicted, entry to Reception was more severe impacted than expected – possibly Covid
- Late applications are still be processed
- 9 schools affected
- Empty places have an impact on staffing as schools must adhere to Infant Class size guidance in KS1
- A teacher must be employed for each class of 30 children and any number above this
- Not a Reading issue a reduction across SE
 - Not a reflection of school leadership or OfSTED rating

Strategic response: falling primary rolls - 1



A 3-phase plan has been developed – action to date:

- Strategic planning meetings with Education teams,
 Finance and RBC HR
- Schools affected have been contacted by School Admissions team and updates on reception numbers provided
- Meetings held with schools affected in different configurations including RPHA
- Director of Education has raised the issue with DfE and RSC

Strategic response: falling primary rolls – 2



- PAN reduction exercise undertaken for maintained schools to assess impact of reducing 3FE to 2FE; 2FE to 1FE and both options combined - a local planning area solution is required
- A Falling Rolls Funding paper is being prepared by BFfC Finance Team for Schools Forum meeting on 14 October 2021
- Consultations will be held with head teachers and governing bodies

Roll of Governors



- Governors can work with School Business
 Managers
- We ask that headteachers and governors to work with us and participate in consultation
- Contribute to the Schools Forum paper by liaising with relevant representatives

